

2023 Capital Budget Overview

February 13, 2023

Brandon Ferguson
Director of Finance/Treasurer



Capital Budget Process

- The Capital budget is the City's plan for making significant capital expenditures to support city services.
- A capital expenditure will have benefits lasting beyond one year and have a minimum threshold of \$3,000 or as otherwise stipulated in the City's Tangible Capital Asset Policy

<u>Capital Budget Process</u> - the Capital Budget process is outlined in the Budget and Financial Controls Policy.

- Submissions are reviewed to ensure alignment with the Corporations
 Asset Management Planning and Corporate Infrastructure Plans
- Project list was edited and modified to ensure that the recommended Capital Budget was <u>manageable financially</u> as well as <u>operationally</u>.



Capital Budget Objectives

ASSET MANAGEMENT PLAN

 Overall City infrastructure is in Good conditions, with selective areas requiring more immediate need for investment for overall condition improvement

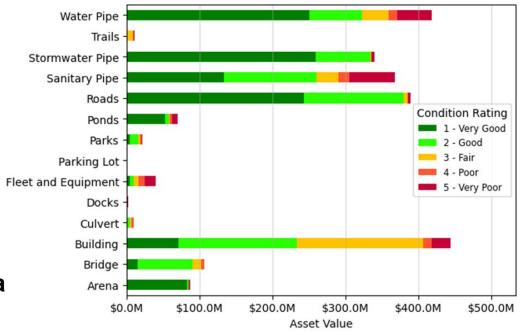
Total Asset Valuation (2020)

\$2.3 Billion

Average Asset Condition (2020)

Annual Capital Renewal Infra Gap (2020) \$29.5M

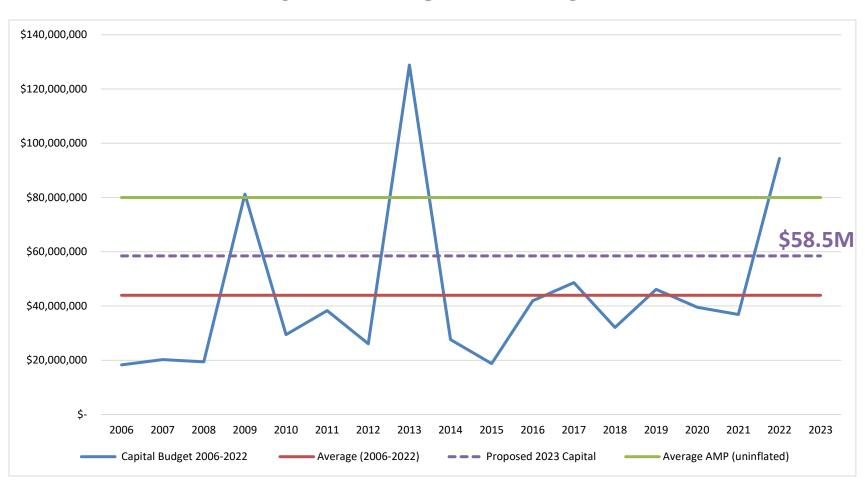
Annual Capital Growth Infra
Gap (2020)





Capital Budget Objectives

CAPITAL SPENDING





Combined Services Projects

(Road, Roadside, Water, Wastewater, Stormwater)

Category	#	\$
Renewal and Replacement	7	\$5,550,000
New Infrastructure	2	4,500,000
Total Combined Services	9	\$10,050,000

Projects of Significance;

•	Sidney St/College intersection continuation	\$1.5M
•	Murney St/Henry St/Rollins Dr/Chelford Cres – additional funding	\$3.0M
•	Old Fairground site redevelopment	\$4.0M



Fleet & Equipment Projects

(Various departmental light duty, heavy duty and misc. equipment)

Category	#	\$
Renewal and Replacement	24	\$10,335,000
New Infrastructure	9	2,745,000
Total Combined Services	33	\$13,080,000

Projects of Significance;

•	Three (3) Zero Emission Bus replacements	\$5.05M
•	Fire Fleet Renewal (5)(Pumper, Rescues, Pickups)	\$3.36M
•	Transportation Services – various fleet expansion (4)	\$1.13M



City Facilities & Parks Projects

(Buildings and facilities, parks infrastructure)

Category	#	\$
Renewal and Replacement	16	\$5,460,000
New Infrastructure	11	4,586,000
Total Combined Services	27	\$10,046,000

Projects of Significance;

•	Quinte Sports & Wellness Centre renewals	\$2.0M
•	Harbour renewals	\$1.3M
•	Parks & Recreation Plan projects (Hillcrest Park, BMX, etc.)	\$2.9M



Stormwater, Water and Wastewater Projects

(Pipe infrastructure, Facilities)

Category	#	\$
Renewal and Replacement	14	\$16,317,000
New Infrastructure	4	551,000
Total Combined Services	18	\$16,868,000

Projects of Significance;

Wastewater Treatment plant renewal

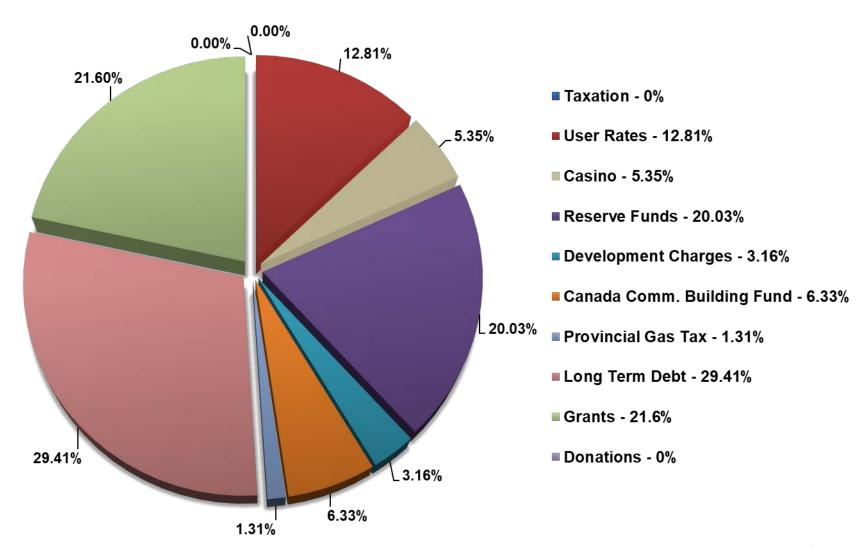
Watermain relining – annual program

\$13.0M

\$2.1M



2023 Capital Budget Financing





2023 Operating Budget Impact

Increased Operating Costs:

- The Capital Budget includes new capital assets and infrastructure which will have direct impacts on future operating budgets (i.e. fuel, energy, staffing, maintenance, reserve contributions, etc.)
- Operating impacts are identified in each Capital budget sheet.
 An increase to capital reserve fund contributions totaling
 \$543,500
 represents additional capital requirements due to new asset additions. These will be included as base adjustments in the Operating budget.
- Additional asset management contributions will be recommended as part of the continued strategy to bridge the City's infrastructure gap

10



2023 Capital Budget

Thursday February 23, 2023 at 9:00 am Meeting Location: City Hall

More information; <u>www.Belleville.ca/budget</u>